#### Digitale Planung komplexer Fassaden- und Dachkonstruktionen

Dr.-Ing. Alamir Mohsen





#### Digitale Planung komplexer Fassa Dachkonstruktionen "Parametric Planning of Complex Facades and shell-structures" Presented by Dr.-Ing. Alamir Mohsen & Hilmar Wanner

JUN 2020

#### Problem statement - Projects

- Munch Museum, Oslo
- Mainzero, Frankfurt
- Hangar 8, Salzburg



© Bollinger + Grohmann Ingenieure, Frankfurt

- Stick system.
- High technical demands.
- → Highly customized.
  → Highly engineered.

# Munch Museum



Munch Museum, Oslo © Bollinger + Grohmann Ingenieure, Frankfurt

- Geometrical challenges.
- Load cases challenges.
- $\rightarrow$  Customized solution.

# Munch Museum



Munch Museum, Oslo © Bollinger + Grohmann Ingenieure, Frankfurt

- Unitized system.
- High technical demands.
- → Highly customized.
  → Highly engineered.

#### Mainzero



Mainzero, Frankfurt © Bollinger + Grohmann Ingenieure, Frankfurt

- Design challenge.
- Assembly challenge.
- $\rightarrow$  Customized solution.

#### Mainzero



Mainzero, Frankfurt © Bollinger + Grohmann Ingenieure, Frankfurt

- Dome structure.
- High geometrical demands.
- → Highly customized.
  → Highly engineered.

# Hangar 8



Hangar 8, Salzburg © Bollinger + Grohmann Ingenieure, Frankfurt

- Geometrical challenge.
- Manufacturing challenge.
- $\rightarrow$  Customized solution.
- → Intense amount of labor in planning and realization.

### Hangar 8




Hangar 8, Salzburg © Bollinger + Grohmann Ingenieure, Frankfurt

# Li3 Vision

- Crystalized Architecture.
- Utilization of Standard Façade Systems.
- Expanding Architects' vision.
- More Transparency.
- Economical unique solutions.
- 3D printed Façade Node "N-AM\_Li3".

# Application in Architecture



# Li3 Vision

- Crystalized Architecture.
- Utilization of Standard Façade Systems.
- Expanding Architects' vision.
- More Transparency.
- Economical unique solutions.
- 3D printed Façade Node "N-AM\_Li3".

# Application in Architecture

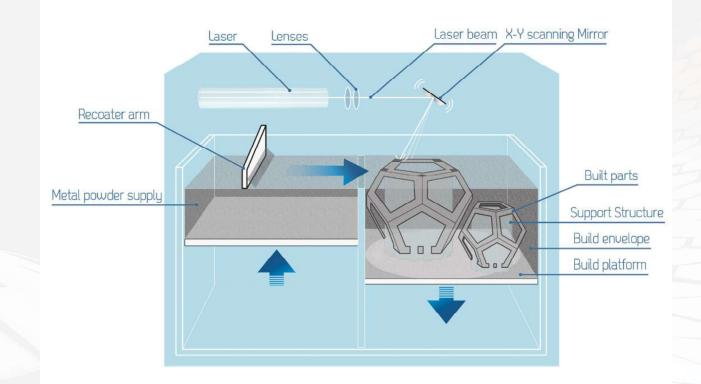


# State of the Art

- Additive Manufacturing of Metals (SLM).
- Direct Modelling vs.
   Parametric Modelling.

#### © Lithium Architects GmbH

# Additive Manufacturing of Metals



Selective Laser Melting (SLM).

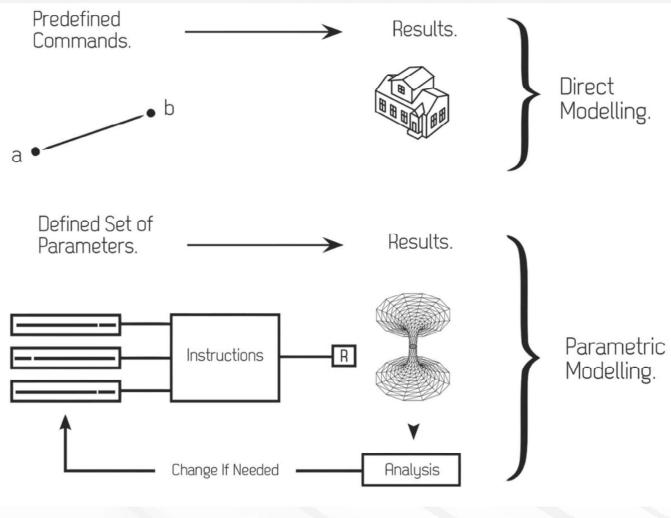
11

# State of the Art

- Additive Manufacturing of Metals (SLM).
- Direct Modelling vs.
   Parametric Modelling.

© Lithium Architects GmbH

# Direct- vs. Parametric-Modelling



12

# Proof of Concept

- Li3\_Method:
- > Digital Planning concept.
- Manufacturing Planning concept.
- > N-AM\_Li3

© Lithium Architects GmbH

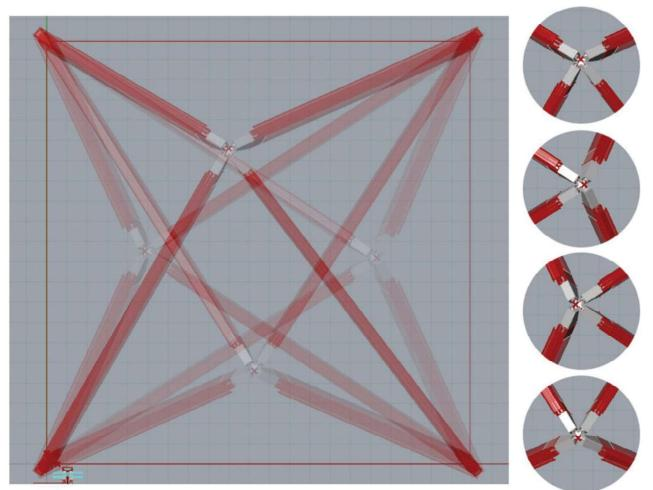
#### Digital Planning concept

N-AM 1st Generation
N-AM 2nd Generation
Voronoi Facade
Paneling Free-form
Voronoi Shell Strucutre

- Global Geometric/Structural Phase.
- Local Geometric/Structural Phase.
- Validation of Manufacturing Phase.
- Façade erection Phase.

© Lithium Architects GmbH

#### N-AM 1st generation




Design scenarios of N-AM 04.

14

- Global Geometric/Structural Phase.
- Local Geometric/Structural Phase.
- Validation of Manufacturing Phase.
- Façade erection Phase.


# N-AM 2nd generation



N-AM 10 - Topology optimized Steel Node.

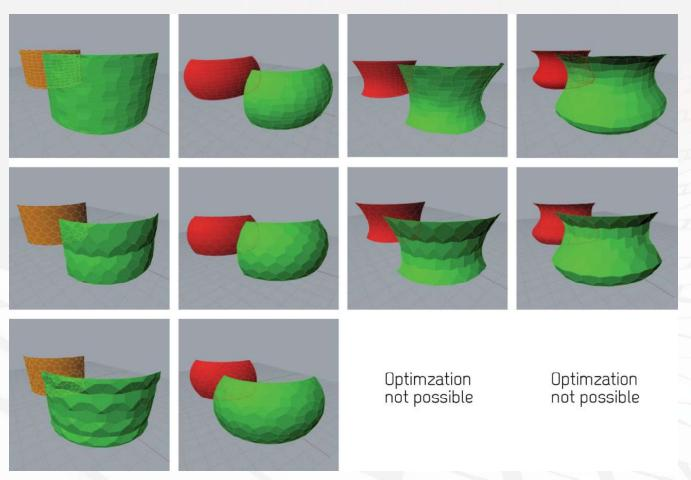
- Global Geometric/Structural Phase.
- Local Geometric/Structural Phase.
- Validation of Manufacturing Phase.
- Façade erection Phase.

#### Voronoi Facade



- Global Geometric/Structural Phase.
- Local Geometric/Structural Phase.
- Validation of Manufacturing Phase.
- Façade erection Phase.

#### Paneling Free-Form



Form finding of planar glass surfaces out of Free-Form surface.

- Global Geometric/Structural Phase.
- Local Geometric/Structural Phase.
- Validation of Manufacturing Phase.
- Façade erection Phase.

© Lithium Architects GmbH

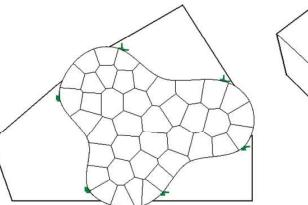
#### Paneling Free-Form

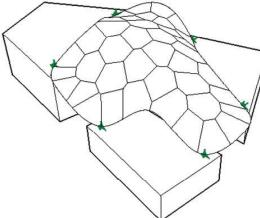


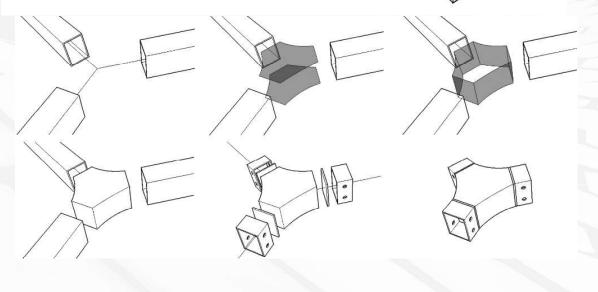
Visualization of an optimized Dome that is made of planar glass surfaces, straight profiles and 3D-printed nodes.

- Global Geometric/Structural Phase.
- Local Geometric/Structural Phase.
- Validation of Manufacturing Phase.
- Façade erection Phase.

# Voronoi Shell Structure

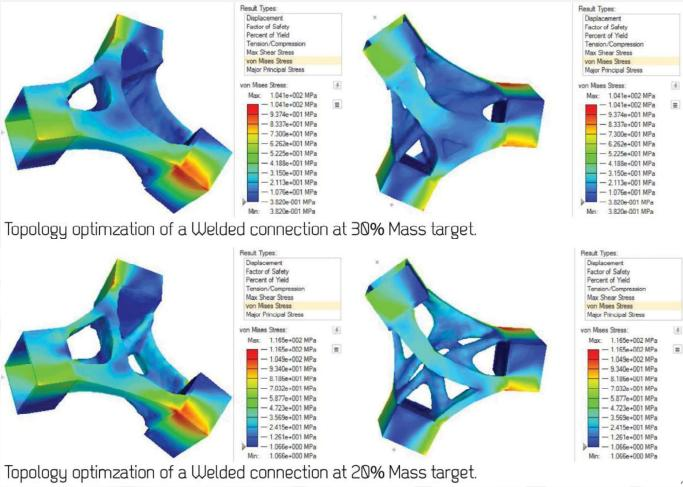






- Global Geometric/Structural Phase.
- Local Geometric/Structural Phase.
- Validation of Manufacturing Phase.
- Façade erection Phase.

#### Voronoi Shell Structure



# Proof of Concept

- Li3\_Method:
- > Digital Planning concept.
- Manufacturing Planning concept.
- > N-AM\_Li3.


# Manufacturing Planning Concept


Tensile TestsValidation Tests

- Global Geometric/Structural Phase.
- Local Geometric/Structural Phase.
- Validation of Manufacturing Phase.
- Façade erection Phase.

© Lithium Architects GmbH

# Tensile Tests






Tensile specimens and breaking pattern of ALSi 10 Mg

- Global Geometric/Structural Phase.
- Local Geometric/Structural Phase.
- Validation of Manufacturing Phase.
- Façade erection Phase.

# Validation Tests



Validation Tests of X-form specimens made of Stainless-steel 316L <sup>23</sup>

# Proof of Concept

- Li3\_Method:
- > Digital Planning concept.
- Manufacturing Planning concept.
- > N-AM\_Li3.

© Lithium Architects GmbH

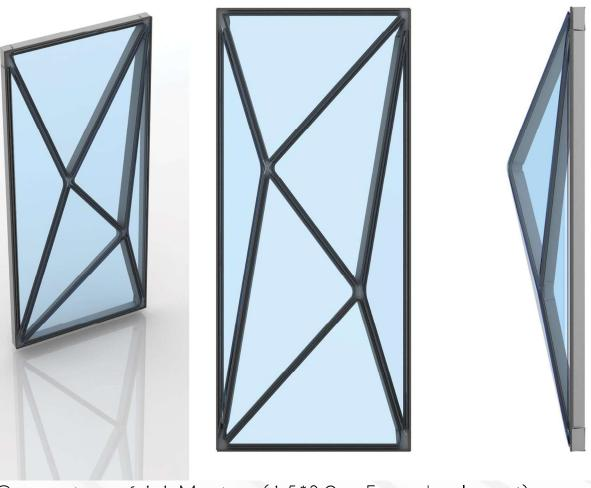
# N-AM\_Li3

- -Façade Element Design.
- -Structural Analysis.
- -Connection design.
- -Topology optimization.
- -Building Component test.

- Global Geometric/Structural Phase.
- Local Geometric/Structural Phase.
- Validation of Manufacturing Phase.
- Façade erection Phase.

© Lithium Architects GmbH

#### Façade Element Design

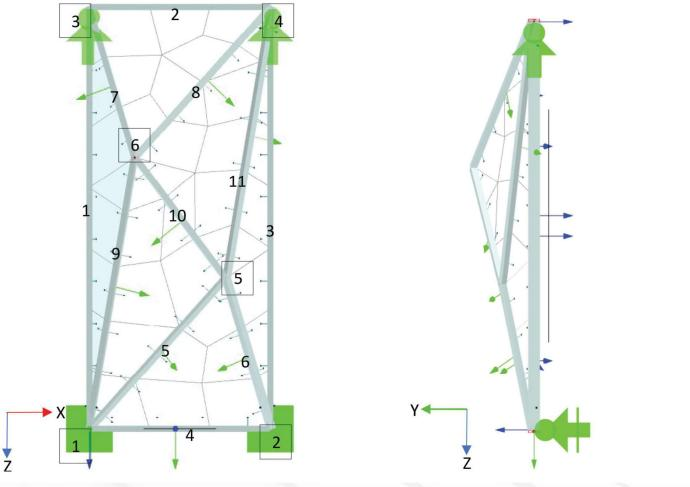


Conception of 1:1 Mockup (1,5\*3,0 m Façade element)

- Global Geometric/Structural Phase.
- Local Geometric/Structural Phase.
- Validation of Manufacturing Phase.
- Façade erection Phase.

© Lithium Architects GmbH

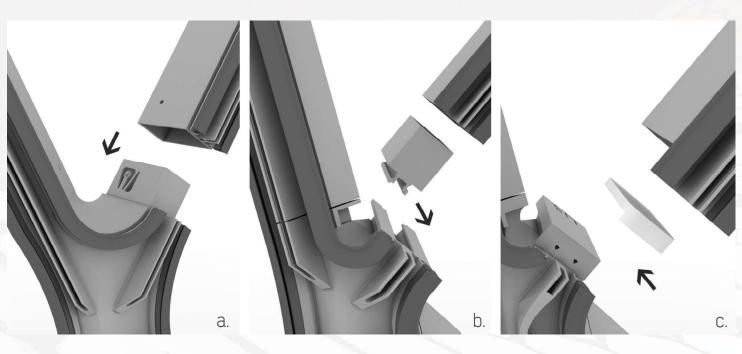
# Structural Analysis



Load cases analysis and support definition of the façade element. <sup>26</sup>

- Global Geometric/Structural Phase.
- Local Geometric/Structural Phase.
- Validation of Manufacturing Phase.
- Façade erection Phase.

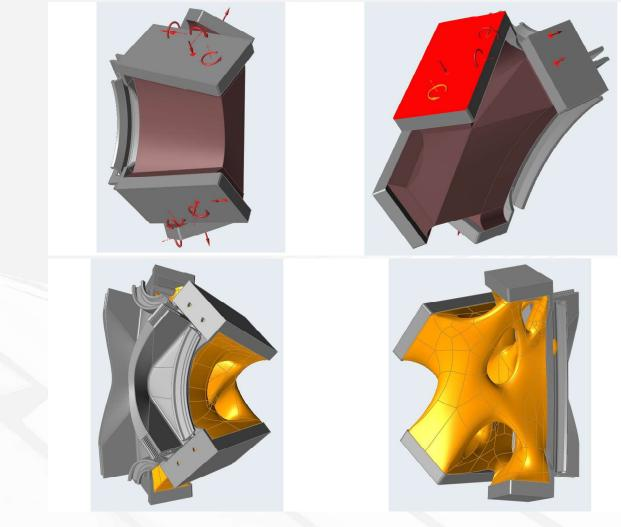
### Connection Design



Investigating possible ways of connecting.

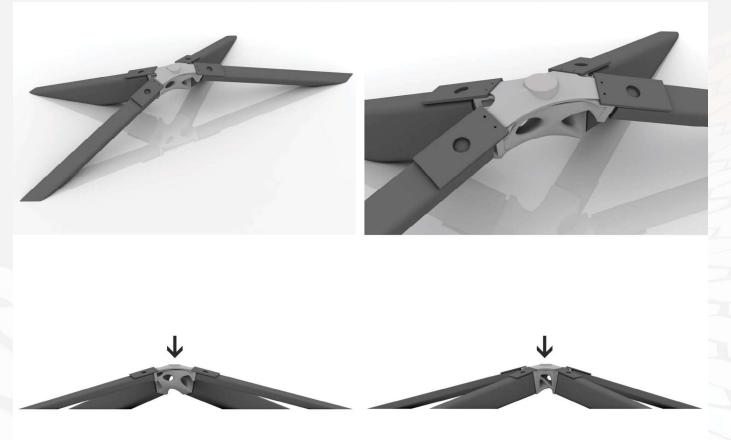
- Global Geometric/Structural Phase.
- Local Geometric/Structural Phase.
- Validation of Manufacturing Phase.
- Façade erection Phase.

#### Topology Optimization



- Global Geometric/Structural Phase.
- Local Geometric/Structural Phase.
- Validation of Manufacturing Phase.
- Façade erection Phase.

# Building Component Test




Conception of Building Component Test

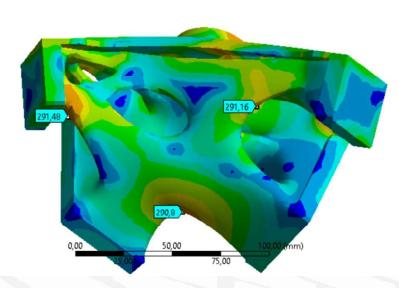
- Global Geometric/Structural Phase.
- Local Geometric/Structural Phase.
- Validation of Manufacturing Phase.
- Façade erection Phase.

© Lithium Architects GmbH

# Building Component Test

B: Statisch-mechanische Analyse Vergleichsspannung 2 Typ: Vergleichsspannung (von Mises) Einheit: MPa Zeit: 0,857 03.08.2019 15:31






Simulative evaluation for the node structural behavior

- Global Geometric/Structural Phase.
- Local Geometric/Structural Phase.
- Validation of Manufacturing Phase.
- Façade erection Phase.

# Building Component Test



Building component test physical construction

- Global Geometric/Structural Phase.
- Local Geometric/Structural Phase.
- Validation of Manufacturing Phase.
- Façade erection Phase.

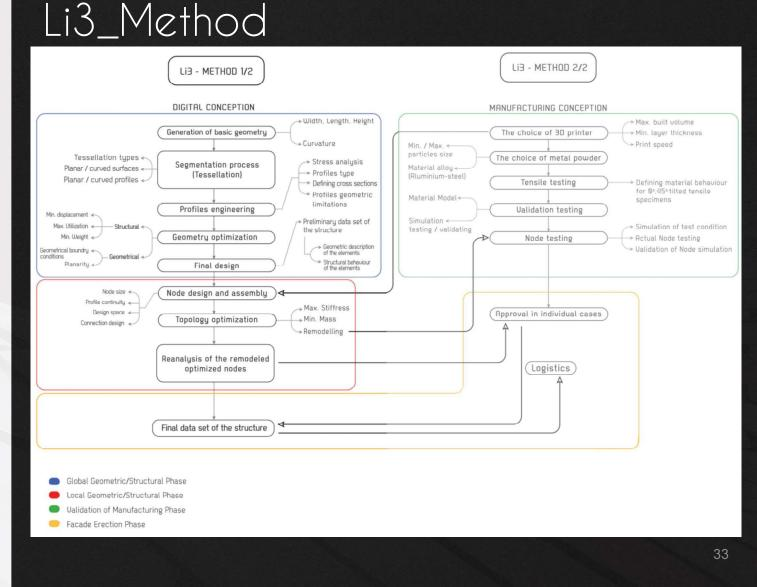
#### Building Component Test



Building component test physical construction

# Proof of Concept

- Li3\_Method:
- > Digital Planning concept.
- Manufacturing Planning concept.
- $\rightarrow$  N-AM\_Li3.



### Hi∨E

- First Free-Form façade in the world to be constructed out of standard façade systems and 3D Printed Façade node N-AM\_Li3.
- N-AM\_Li3 will be the first worldwide 3D printed façade node that is certified to be used in Building industry for the German market.
- Project completion is June 2021.

in the

Hi∨E



Day time visualization of HivE

# Hi∨E

- First Free-Form façade in the world to be constructed out of standard façade systems and 3D Printed Façade node N-AM\_Li3.
- N-AM\_Li3 will be the first worldwide 3D printed façade node that is certified to be used in Building industry for the German market.
- Project completion is June 2021.

HivE



Night time visualization of HivE

- About H+B Hightech GmbH.
- Technical Engineering.
- Additive Manufacturing.
- Quality Assurance.

© Lithium Architects GmbH

#### H+B Hightech GmbH



- High quality automotive supplier.
- Established in 2014.
- 100 Employees.
- 6.000 m2 Production floor space.
- 2019 annual revenue of 38 Mio. €.

# About H+B Hightech GmbH



- Engineering support and consultation for manufacturability evaluation and production-ready design.
- Research, technical development, design and manufacturing.

#### Technical Engineering



In-house production of N-AM\_Li3 with highly productive, partially automated Truprint 5000 3D printing system by Trumpf.

# Technical Engineering

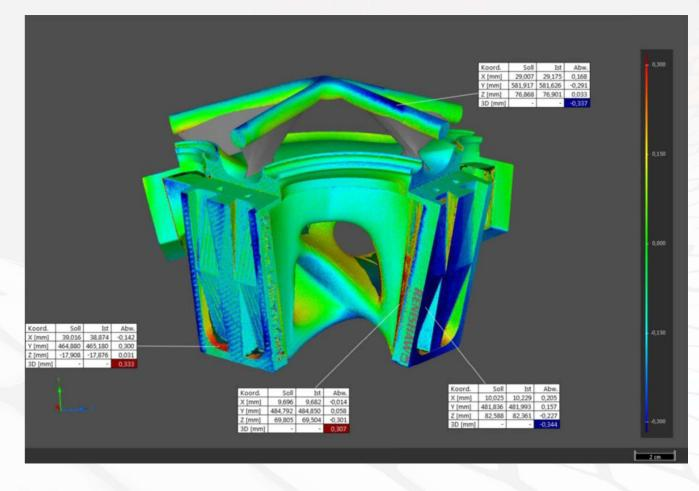


- Operation and process data transfer and management.
- In-House lab with the latest measuring and testing technologies.
- Certificates:

DIN EN ISO 9001:2015 IATF 16949:2016 DIN ISO 14001:2015 DIN EN ISO 50001:2011

© Lithium Architects GmbH

#### Technical Engineering



#### Follow Us!

- <u>www.li3architects.com</u>
- https://www.hb-hightech.de/
- LinkedIn: @Lithium Architects GmbH
- FB: @Lithium Architects GmbH
- Instagram: @li3architects
- Youtube: @Lithium Architects GbmH

# Stay Tuned! Thanks for being here.



# Live & Online. Aktuelles Bauwissen aus erster Hand.